

The impact of Experiential Marketing on Brand Usage Intention

Mushtaha Alfadil Yahia

Assistant professor, Faculty of Management Science, Department of Business Administration, University of Bahri, **Sudan**

E-mail: mushtahayahia@gmail.com

Elgaily Saeid Mohammed Saeid

Assistant professor, Faculty of Management Science, Department of Business Administration, University of Bahri, **Sudan**

E-mail: elgaily74@yahoo.com

Mohammad Taj Eldeen Saad Koorm

Assistant professor, Faculty of Management Science, Department of Business Administration, University of Bahri, **Sudan**

E-mail: mohammedkroom99@gmail.com

Mohamed Ahmad Saeed Elbashir

Assistant professor, Faculty of Management Science, Department of Business Administration, University of Bahri, **Sudan**

E-mail: mohamedsaeed40@yahoo.com

Suzan Mustafa Mahjoub Mustafa

Assistant professor, Faculty of Management Science, Department of Business Administration, University of Bahri, **Sudan**

E-mail: suzanmustafa23@gmail.com

Published Online on: 24 Oct. 2021



This work is licensed under a Creative Commons Attribution-NonCommercial 4.0 International License.

Abstract

The purpose of this study is to examine the impact of experiential marketing (social support, social presence, and flow experience) on brand usage intention in the transportation sector in Sudan. The data were collected base on non-probability (convenience sampling) among the customers of mobile taxi booking application companies in Khartoum state and 384 questionnaires were distributed, and the response rate was (86%). The study used Structural Equation Modeling and path analysis to analysis the data. The empirical results show a partial relationship between the dimensions of experiential marketing and brand usage intention.

Keywords: Experiential marketing, social support, social presence, flow experience brand usage intention, Theory of planned behavior.

*Introduction

Transportation plays a vital role in the day-to-day activities of the society¹. The transportation sector is the sector that provides services for the transport Global Industrial Classification (GICS). It contains different sections such as roads transport (roads and railways), air freight, airlines and logistics services.

The transportation sector in Sudan is considered one of the main axes in projects infrastructure which is a major pillar of the economic sector. It is an important element for the success of development plans and projects. It also contributes to increasing the National Product by completing various development projects in the field of transportation (maritime, land, air, and river), develop plans and policies and activating coordination between the different transportation modes. The Transportation services also contribute to the requirements of flourishing trade and exchange, which helps in expanding the scope of the market that provides opportunities for and foreign local competition. (Journal of Economic and Trade Cooperation, 2011).

Transportation or internal public transportation in Sudan is a service that provided to facilitate the movement of the citizens within the specified geographical area includes the city, the locality and state. The quality and adequacy of this service has been affected by some distortions, as it is the case in most cities and capitals, which resulted in many problems that have exacerbated their severity. Actually, the transportation sector in Khartoum

¹Adewole Adewumi, Victor Odunjo and Sanjay Misra, (2015), Developing a Mobile Application for

a Taxi Service Company in Nigeria, conference paper.

state in particular suffers from the lack of development. The transportation capabilities in Khartoum state cover only 40% of the actual need of the state with population of not less than 8 million people, and the number of people who daily use transportation is about 2.5 million people². Therefore, solutions and alternatives must be found to develop the existing transportation systems, and raising its level to that of the world technological development.

The abasement of technology therefore led to emergence of modern types of transportation known as taxi applications, as they contribute to meeting the needs of society, facilitate transportation and carry out daily activities. They also provide easy, cheap, safe and fast service especially with the expansion number in cities³.

This service began in Sudan in 2014 application through the (Mishwar) for taxi services, and then many companies followed (Tarhal, Karim, Lemon, Al-Falih, Sawa Taxi), which created a competitive market for this service. Among the problems Mobile faced Taxi **Booking** Application Companies, taxes were imposed on vehicles operating in taxi applications, as part of the government efforts to expand taxation⁴.

Indeed, mobile taxi booking service, offers multiple options of car shapes to be compatible with all customer needs, and the application also provides different payment methods for customers (cash and electronic payments) With the provision of professional drivers who know the main and secondary roads in Sudan well. Trips are followed through the tracking system (GPS) to ensure quality. Services or trips can be requested through the application, or can by calling the call provided centers by these companies⁵.

Mobile taxi booking usage intention in Sudan became very important because there was a competition in this market, and so it is important for these companies to understand the customer usage intention which will help them to formulate more effective strategies to retain users of this services. customers who have good experience of using mobile taxi booking application service and who have positive attitudes towards this

Services in Indonesia, International Journal of Advances in Scientific Research and Engineering, Vol 5 (4), Issue 4, pp 214-221.

Al-Jazeera Net, 2019,
 wwwaljazeera.net.cdn.ampprojct.org.
 Ady Widjaja, Widji Astuti and Abdul Manan, The
 Relationship between Customer Satisfaction and
 Loyalty: Evidence on Online Transportation

⁴ Al Ain News, Abu Dhabi, (2018).

⁵ Al-Faleh Taxi, (2019), www.alfalihtaxi.com.

service, may be willing to continue using this service⁶.

* Statement of the problem

Sudan has small undeveloped service company. The owning form of Sudan's services companies comprises of either fully or partially private-owned firms. Companies suffer from the problem of customer withdrawal and the brand usage intention becomes a problem that threatens companies work in the field of services the mobile represented by application taxi companies.

The arguments of the researcher for conducting this research are those previous studies are done in developing countries such as Asian countries, Therefore, this study focuses on the extend of brand usage intent among Sudanese transportation sector in Sudan.

* Research Objectives

The study attempts to achieve the following objectives:

1- To examine the relationship between experiential marketing and brand usage intention. 2- To measure the level of experiential marketing in Sudanese Transportation sector companies.

* Literature review

* The Concept of Experiential marketing

The concept of experiential marketing was first proposed by⁷. He believed that after making some observations or participating in certain events, consumers receive certain stimulations trigger that their motivations to drive purchasing. The term "Experiential Marketing" refers to actual customer experience with the product or service that drive sales and increase brand image and awareness⁸. Experiential marketing is becoming very popular in corporate world as a new way to appeal the consumer's attention⁹, which gives customers the opportunity to experience a product first-hand, has increasingly become a focus of interest in recent years. Although most brands can benefit from experiential marketing, the sellers of high-end services and products can benefit the most from it 10. In addition, create experiences helps to

the consumer, Asian journal of business and management sciences, 2(7), 21-26.

⁶ Foroughi, Iranmanesh, Hyun, (2019), Understanding the determinants of mobile banking continuance usage intention, journal of Enterprise Information,

https://www.researchgate.net/publication/335348 031.

Schmitt, B.H. (1999). Experiential marketing. Journal of Marketing Management, 15(1), 53-67.
 Adeosun, L.P.K., & Ganiyu, R.A, (2012), Experiential marketing: an insight into the mind of

⁹ Soma Arora, Rajshekhar Chatterjee, (2017), Using experiential marketing to sell offroad vehicles in India: The Polaris way, Global Business and Organizational Excellence, 36(5), pp20–25.

¹⁰ Soma Arora, Rajshekhar Chatterjee, (2017), Using experiential marketing to sell offroad vehicles in India: The Polaris way, Global

emotions to the customers¹¹. ¹²point out Experiential marketing customers to experience and become directly involved as the main body, creating a kind of unforgettable feeling, satisfy their needs mentally to the greatest extent in order to win customer trust and loyalty. Also 13 indicated Experiential marketing is a methodology, a concept that moves beyond the traditional "features- and benefits" marketing, experiential marketing connects consumers with brands in personality relevant and memorable ways.

* Social support

Social support refers to a person's sensation of being cared for, responded to, and helped by others¹⁴. Also, it's is the resultant of an individual's effective involvement and

mobilization of their personal networks; it is not only a by-product of their associations¹⁵. Social support represents an individual's perceived available social resources, such as information generated by both formal support groups and informal assisting relationships; it leads people to feel that they are being cared for, loved, and esteemed, and thus obligated to fulfill mutual obligations¹⁶. Social support as multi-dimensional construct. informational support and emotional support have been considered for interactions in online contexts¹⁷;¹⁸;¹⁹, informational support refers problem assistance of solving in forms recommendation. advice and knowledge offering, whereas emotional support refers to intrinsic

Business and Organizational Excellence, 36(5), pp20–25.

¹¹ Siiri Same, Jorma Larimo, (2012), Marketing theory: Experience marketing and experiential marketing, Business and Management, pp 480-487.

Liu, X. (2006), Experience in real estate market in strategy. Business Economics, (2).
 Sheu, et.al, (2009). Segmenting online game customers – The perspective of experiential marketing. Expert Systems with Applications 36, pp 8487–8495.

¹⁴ Liang, T. P., Ho, Y. T., and Turban, Y. W. L. E. (2011), "What drives social commerce: the role of social support and relationship quality", International Journal of Electronic Commerce, Vol.16No.2, pp.69-90.

¹⁵ Offer, S. (2012), "Barriers to social support among low-income mothers", International

Journal of Sociology and Social Policy, Vol. 32 Nos 3/4, pp. 120-133.

¹⁶ Gottlieb, B.H. and Bergen, A.E. (2010), "Social support concepts and measures", Journal of Psychosomatic Research, Vol. 69 No. 5, pp. 511 -520.

¹⁷ Hajli, M. N. (2014), "The role of social support on relationship quality and social commerce", Technological Forecasting and Social Change, Vol. 87 No. 1, pp. 17-27.

¹⁸ Hajli, N. and Sims, J. (2015), "Social commerce: the transfer of power from sellers to buyers", Technological Forecasting and Social Change, Vol. 94, May, pp. 350-35.

¹⁹Hajli, N., Shanmugam, M., Powell, P., and Love, P. E. (2015), "A study on the continuance participation in on-line communities with social commerce perspective", Technological Forecasting and Social Change, Vol. 96, pp. 232-241.

sustentation including encouraging, understanding and empathy²⁰.

* Social presence

The concept of social presence interpersonal evolved from has communication, specifically from²¹ notion of "co-presence," the mutual awareness of and attention to each other in a space. Social presence concept tries to describe whether the connections built among individuals in cyberspace situation are approximate to real life interaction²². ²³ defined social presence is as the feeling that other actors are jointly involved in communicative interaction.²⁴ defined social presence based on the level of illusion of physically being with other

* Flow Experience:

Csikszentmihalyi (1975²⁸), expressed the concept of flow experience, believes that flow is a comprehensive

Vol. 16 No. 1, pp. 129-154.

people. Social presence has focused on face-to-face interactions between humans and has compared them to mediated interactions²⁵. However, in light of technological evolution, the focus has shifted to the idea that humans increasingly engage in quasisocial relationships with new forms of artificially intelligent beings, such as computers (Biocca and Harms 2002²⁶). Social presence refers to the degree to which a medium allows the user to establish a personal connection with other users (Choi, et.al, 2011²⁷).

²⁰ Mingli Zhang, Mu Hu, Lingyun Guo, Wenhua Liu, Understanding relationships among customer experience, engagement, and word-of-mouth intention on online brand communities: The perspective of Service Ecosystem, (2017), Management Research Review, Vol. 35 Iss 9 pp. 857-877.

²¹Goffman, E, (1963), Behavior in public places: Notes on the social organization of gathering. NY: of free press.

²² Mingli Zhang, Mu Hu, Lingyun Guo, Wenhua Liu, Understanding relationships among customer experience, engagement, and word-of-mouth intention on online brand communities: The perspective of Service Ecosystem, (2017), Management Research Review, Vol. 35 Iss 9 pp. 857-877.

²³ Mingli Zhang, Mu Hu, Lingyun Guo, Wenhua Liu, Understanding relationships among customer experience, engagement, and word-of-mouth intention on online brand communities: The perspective of Service Ecosystem, (2017), Management Research Review, Vol. 35 lss 9 pp. 857-877.

²⁴ Kreijns, K., Kirschner, P., Jochems, W., Buuren, H., (2004), Determining sociability, social space, and social presence in (a) synchronous collaborative groups. Cyber Psychol. Behav.7(2),155-172.

 ²⁵ Biocca, Frank and Chad Harms (2002),
 "Defining and Measuring Social Presence:
 Contribution to the Networked Minds Theory and Measure," in Proceedings of presence,1 -36.
 ²⁶ Bilgihan, A., Nusair, K., Okumus, F. and

Cobanoglu, C. (2015), "Applying flow theory to booking experiences: an integrated model in an online service context", Information & Management, Vol. 41 No. 12, pp. 174-198.

²⁷ Choi, J., Lee, H. and Kim, Y.C. (2011), "The influence of social presence on customer intention to reuse online recommender systems: The roles of personalization and product type", International Journal of Electronic Commerce,

²⁸ Csikszentmihalyi, M. (1975). Beyond boredom and anxiety. San Francisco, CA: Jossey Bass. Bilgihan, A., Nusair, K., Okumus, F. and Cobanoglu, C. (2015), "Applying flow theory to

experience that each individual actively participates in voluntarily without thinking about reward or punishment while focusing on his or her topic of interest or work.

The term of "flow" defines a situation in which individuals act with a sense of concentration, total control involvement²⁹. and deep experiences are related to customers' positive behaviors. ³⁰; ³¹ It's describing a psychological state, as well as an optimal and enjoyable experience that people reach during their engagement in activities. Also, it's describing people's feelings when they are totally involved in an activity³². ³³ identify the importance of flow experiences as a key component of the experiential marketing, as it influences customers' intention.

* Brand Usage Intention

online service context", Information &

Management, Vol.41 No.12, pp.174-198. ²⁹ Bilgihan, A., Nusair, K., Okumus, F. and Cobanoglu, C. (2015), "Applying flow theory to booking experiences: an integrated ³⁰ Qiu, L., and Benbasat, I. (2005), "An investigation into the effects of Text-To-Speech voice and 3D avatars on the perception of presence and flow of live help in electronic commerce", ACM Transactions on Computer-Human Interaction, Vol. 12 No. 4, pp. 329-355. ³¹ Wang, L.C., Baker, J., Wagner, J.A. and

booking experiences: an integrated model in an

³² Csikszentmihalyi, M. and Csikszentmihalyi, I.S. (1988), Optimal Experience: Psychological Studies of Flow in Consciousness, Cambridge

Wakefield, K. (2007), "Can a retail web site be

1 43-57.

social?", Journal of Marketing, Vol. 71 No. 3, pp.

³⁴ defined intention as a person's readiness to perform a given behavior. has Intention three cognitive antecedents attitude refers to the individual's evaluation (favorable or unfavorable) of the target behavior; subjective norms capture the opinions of social reference groups regarding whether the individual should engage and in the behavior; perceived behavioral control denotes 35. 36 also defined intention as a person's location on a subjective probability dimension involving a relation between himself and some actions. It has been demonstrated in the theory of planned behavior that; intention is antecedent of actual purchase behavior

University Press, experiential marketing. Expert Systems with Applications 36 (2009) 8487-

³³ Luo, M., Chen, J., Ching, R. and Liu, C, (2011), "An examination of the effects of virtual experiential marketing on online customer intentions and loyalty", The Service Industries Journal, Vol. 31 No. 13, pp. 2163-2191.

³⁴ Ajzen, I. (2011). The theory of planned behavior: Reactions and reflections Psychology & Health, 26, pp. 1113-1127. doi:10.1080/08870446.2011.613995.

³⁵ Ajzen, I. (1991). The theory of planned behavior. organizational behavior and human decision Processes, 50, 179-211.

³⁶ Fishbein, M., & Ajzen, I. (1975). Belief, attitude, intention, and behavior: An introduction to theory and research. Reading, MA: Addison-Wesley.

³⁷. Based on this theory, ³⁸ has reiterated that one's behavior is a result of his intention to perform that particular This study focuses on behavior. purchase intention rather behavior, because intention has wider implications and will often have a positive impact on an individual's actions ³⁹. intention refer to a consumer favors to buy a product or service because he or she needs a particular product or service, or even just by having an attitude towards a particular product ⁴⁰.

Intention is a kind of decisionmaking that studies the reason to buy a particular brand by consumer ⁴¹. At the

same time, strong usage intentions are likely to drive re-use intentions, which is particularly key in the context of mobile application taxi service given gradual "buying" experience resulting from service features⁴²;⁴³;⁴⁴. ⁴⁵ have confirmed that if a consumer has a positive attitude for a brand, it significantly impacts his buying aim and his readiness to pay a premium value. Brand attitude is thought to be a marker of intentions⁴⁶. The attitude of customer toward a brand has a significant effect on its intention, as brand attitude is the most important determinant of intention ⁴⁷.

6, pp. 740-759.

³⁷ Ajzen, I. (1991). The theory of planned behavior. organizational behavior and human decision Processes,50,179–211.

³⁸ Cheah, I., Phau, I., (2011), Attitudes towards environmentally friendly products: the influence of eco literacy, interpersonal influence and value orientation. Mark. Intell. Plan. 29(5), pp.452–472.

³⁹ Hung, K-P, Chen, A.H, Peng, N, Hackley, C, Tiwsakul, R.A, Chou, C-L., (2011), Antecedents of luxury brand purchase intention, Journal of Product & Brand Management, 20, 6, 457 – 467.

 ⁴⁰Abdolrazagh Madahi, Inda Sukati, (2012), The Effect of External Factors on Purchase Intention amongst Young Generation in Malaysia, International business research, Vol 5, No. 8.
 ⁴¹ Shah, S, Aziz, J, Jaffari, A.R, Waris, Sidra, Ejaz, W, Fatima, M, Sherazi, Syed, (2012), The impact of brands on consumer purchase intention, Asian Journal of Business Management, VL - 4.

⁴²Jarvenpaa, S.L., Lang, K.R., Takeda, Y. and Tuunainen, V.K. (2003), "Mobile commerce at

crossroad", Communications of the ACM, Vol.46 No.12, pp.41 -44.

⁴³ Miluzzo, E., Lane, N.D., Lu, H. and Campbell, A.T. (2010), "Research in the app store era: experiences from the Cence Me app deployment on the iPhone", Ubi Comp proceedings, Copenhagen, p.4.

 ⁴⁴ Mylonopoulos, N.A. and Doukidis, G.I. (2003),
 "Mobile business: technological pluralism, social assimilation, and growth", International Journal of Electronic Commerce, Vol. 8 No.1, pp. 5-22.
 ⁴⁵ Keller, K.L. and Lehmann, D.R. (2006),
 "Brands and branding: research findings and future priorities", Marketing Science, Vol. 25 No.

⁴⁶Wu, P.C. and Wang, Y.C. (2011), "The influences of electronic word-of-mouth message appeal and message source credibility on brand attitude", Asia Pacific Journal of Marketing and Logistics, Vol.23No.4, pp.448-472.

⁴⁷Abzari, M., Ghassemi, R.A. and Vosta, L.N. (2014), "Analyzing the effect of social media on brand attitude and purchase intention: the case of Iran Khodro company", Procedia Social and Behavioral Sciences, Vol.143, pp.822-826.

* Theory of planned behavior (TPB)

The Theory of planned behavior (TPB) captures information about social and behavioral control factors⁴⁸. defined intention as "a person's readiness to perform a given behavior." Also, TPB defined intentions in terms of three constructs: attitude (reflecting favorable unfavorable feeling or performing toward a behavior), subjective norm (perceptions about social forces in performing a behavior), perceived behavioral control (constraints in performing a behavior) ⁵⁰. in other words, intention has three cognitive antecedents ⁵¹: attitude refers the individual's evaluation (favorable or unfavorable) of the target behavior; subjective norms capture the opinions of social reference groups (such as family and friends) regarding whether the individual should engage behavior; and perceived behavioral denotes control the of perceived difficulty ease or

* Hypotheses Development H1. The relationship between experiential marketing and brand usage intention

to⁵³ According experiential marketing had positive and a significant effect repurchase on This means intention. that each increase in experiential marketing will increase repurchase intention. Experiential marketing is a way to make customers create experiences for a brand. Experiential marketing is the process of identifying and satisfying needs beneficial consumer and aspirations, engaging consumers through two-way communication that brings brand personality to life and adds value to the target audience⁵⁴.

performing the behavior. In situations where the individual has a very high degree of control over the behavior, intention is a sufficient predictor of the individual exerting effort and taking action to achieve the goal ⁵².

⁴⁸ Mathieson, K. (1991). Predicting user intentions: Comparing the technology acceptance model with the theory of planned behavior. Information Systems Research, 2, 173–191

⁴⁹ Ajzen, I. (2011). The theory of planned behavior: Reactions and reflections Psychology & Health,26, pp.1113–1127. doi:10.1080/08870446.2011.613995.

⁵⁰ Ajzen, I. (1991). The theory of planned

⁵⁰ Ajzen, I. (1991). The theory of planned behavior. organizational behavior and human decision Processes,50,179–211.

⁵¹ Ajzen, I. (1991). The theory of planned behavior. organizational behavior and human decision Processes,50,179–211.

⁵² Ajzen, I. (1991). The theory of planned behavior. organizational behavior and human decision Processes,50,179–211.

⁵³Mid-Atl. Nyoman Sri Subawa, Ni Wayan Widhiasthini, Ni Putu Meiliana Wulan Sari Suastika, (2020), The Effect of Experiential Marketing, Social Media Marketing, and Brand Trust on Repurchase Intention in Ovo Applications, International Research Journal of Management, IT & Social Sciences, Vol. 7 No. 3, p 11 -21.

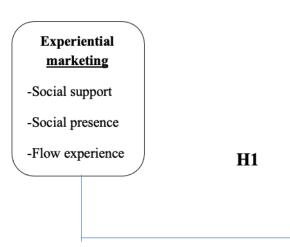
⁵⁴Smilansky, S. (2009), Experiential marketing: a practi-cal guide to Interactive Brand Experiences. Kogan Page, London, UK.

Also⁵⁵ expressed that the positive relationship between experiential marketing and repurchase intention.

H1a. The relationship between social support and brand usage intention

H1b. The relationship between social presence and brand usage intention

H1c. The relationship between flow experience and brand usage intention figure (1) the conceptual framework of the study



* Methodology

The descriptive approach was used as the most appropriate approach through which logical conclusions could be drawn that support the hypotheses. For the purposes of collecting data from its primary

sources and testing the validity of the study hypotheses, the study designed the study tool represented by the questionnaire as a primary source. While books, scientific journals and previous studies were secondary sources. Also, a number of descriptive and inferential statistical methods were used to analyze the collected data using analysis SPSS, Amos25.

Consistent with the purpose of this study to examine the effects of experiential marketing (EM) on brand usage intention (BUI) in the Sudanese transportation Sector in Khartoum state the quantitative method was used (quantitative involves the collection of primary data from a large number of frequently individuals, with intention of projecting the results to the larger population⁵⁶ for this purpose the study have used the descriptive method (use of survey). The questionnaire was relied upon as a main data collection tool, as it was designed according to the five-point.

The study population was made up of the Sudanese transportation sector, the questionnaire were distributed a total number of 384 questionnaire returned 332 represent of 86 %, the two research relied in the

Bandung). Proceeding of Management, 3(1), 517–526.

⁵⁵ Stania, A. B., Ferlina, A., & Trenggana, M. (2016). The Influence of Experiential Marketing to Repurchase Intention Through Customer Satisfaction as Intervening Variables (Consumers at Nanny's Pavillon Home

⁵⁶ Tomas Black, (1991), doing quantitative research social science

process of the statistical data analysis, The questionnaire of this study consisted of four mains sections manly the profile of customers secondly, specific questions designed to measure experiential marketing dimensions namely: (social support, social presence, and flow experience) are by ⁵⁷, thirdly specific adopted questions designed to measure brand engagement (cognitive processing) was adopted by ⁵⁸ and fourthly, specific questions designed to measure brand usage intention was adopted by ⁵⁹;60.

* Data Analysis

1- Factor Analysis for Study Variable

This researcher performs exploratory factor analysis in SPSS to yield a 'clean' pattern matrix. This involved factor extractions as well as generating key outputs, including; Kaiser-Meyer-Olkin (KMO) measure, Communalities. Total Variance Explained (TVE), Goodness-of-fit Test. Pattern Matrix and Correlation Matrix. This process of generating a 'clean' pattern matrix involves going through several iterations until there were no crossloading between scale items; which is central to determine discriminant validity. (Table 1) showed the summary of sample adequacy experiential marketing.

* Exploratory for study variables
Table (1) Exploratory for study variables

) Exploratory	101			
	Items	F1	F2	F3	F4
	Some friends listen				
	to when I talk about				
	the difficulties and				
	ordered when using	.790			
	online mobile taxi				
	booking				
	application.				
	Some of my friends				
	are interested in my				
	problems with	.765			
	mobile taxi booking				
	application.				
	When I have				
	difficulties dealing				
Costal	with mobile taxi	.714			
Social	booking application	./14			
support	i, some friends help				
	me why figure out.				
	Some friends give				
	me suggestions to				
	solve my problems	.701			
	with mobile taxi	./01			
	booking				
	application.				
	Communicating				
	with mobile taxi				
	booking application		.661		
	gives others good				
	idea about me.				
	My interactive with				
	mobile taxi booking		.840		
	application is part				
	of my daily				
	activity.				
	mobile taxi booking				
Social	application is part		.923		
presence	of my social				
	presence.				
	My participation in			-	,
	the activities of		.739		
	mobile taxi booking				
presence	presence. My participation in the activities of				

brand equity scale. Journal of Business Research, 52(1), 1-14.

⁵⁷ Tomas Black, (1991), doing quantitative research social science

⁵⁸Tilo Halaszovich Jacques Nel. (2017). Customer-brand engagement and Facebook fan page 'like' intention. Journal of Product & Brand Management. 2pp.

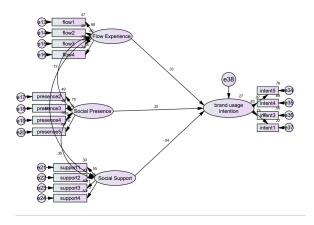
⁵⁹ Yoo, B., & Donthu, N. (2001), Developing and validating a multidimensional consumer-based

⁶⁰Paul Harrigan, Uwana Eversa, Morgan P. Milesb, Tim Dalyc. (2017), Customer engagement and the relationship between involvement, engagement, self-brand connection and brand usage intent, Journal of Business Research, 0148-2963.

application makes me feel belonging. 1) Interacting with mobile taxi booking application develops my experiences. 2) Interaction with
1) Interacting with mobile taxi booking application develops my experiences.
mobile taxi booking application .909 develops my experiences.
application .909 develops my experiences.
develops my experiences.
experiences.
2) Interaction with
2) includion with
mobile taxi booking
application .737
increases my
curiosity.
3) I enjoy my
Flow experience
interacting with 856
experience mobile taxi booking
application.
4) I am excited in
dealing with mobile
taxi booking .731
application with my
experience.
expect to stay with
the current mobile
taxi booking
application .617
company rather
other companies
I will pay more
attention to mobile
taxi booking .827
Brand application service
usage Will recommend
intention my friends to use
mobile taxi booking .864
application
Should continue to
use mobile taxi .889
booking application

* Confirmatory factor analysis

figure (2)



2- Reliability Analysis

This study entire set of 3 latent variables has Cronbach's alpha values above 0.70, This means they are internally consistent. In (Table 2), under 'Cumulative %' column scale items are uni-dimensional, meaning that scale items are moving in the same direction.

Table (2) Reliability of the study variables

Construct	Variabl es	No of item s	Mean	SD	Cronbac h s alpha
	Social support	4	3.805 0	.7357 6	.732
Experienti al	Social presence	4	3.384	.9611 6	.825
marketing	Flow	4	3.600	.8789 8	.846
Brand usage intention	Brand usage intention	4	3.920	.7623 8	.803

3- Descriptive Statistics and Reliability of the Study Variables

The descriptive statistics for the study variables are presented in the table "Table 1", the main value for social support is 3.8050 with standard deviation of .73576, mean of social presence is 3.3840 with standard deviation of .96116, mean of flow is 3.6002 with standard deviation of .87898, and finally mean of brand usage intention is 3.9202 with standard deviation of .76238. The Cronbach's alpha value is calculated for checking the internal consistency of scales. It's absorbed from this table, for all the variables the alpha value is above 0.60

which indicates that all variables' scales are reliable.

4- Person Correlation Analysis

The correlation analysis was conducted to see the initial picture of interrelationships among variables under the study. Therefore, conducting the importance of correlation analysis is to identify any potential problems associated with multicollinearity (Sekaran, 2000). (Table 3) represents the correlation for matrix the constructs operationalized in this study. These bivariate correlations allow for preliminary inspection and information regarding hypothesized relationships. In addition to that, correlation matrix gives information regarding test for the presence of multicollinearity. The table shows that no correlations near 1.0 (or approaching 0.8 or 0.9+)were detected. which indicate multicollinearity is not a significant problem in this particular data set.

Table (3) Person's Correlation Coefficient for All Variables

			Estima
			te
brand_usage_inten	<	Flow_experie	.492
tion	>	nce	,2
brand_usage_inten	<	Social_presen	.477
tion	>	ce	. 7 / /
brand_usage_inten	<	Social_Suppo	.223
tion	>	rt	.223

The table shows that no correlations near 1.0 (or approaching 0.8 or 0.9) were detected, which indicate that multicollinearity is not a significant problem in this particular data set.

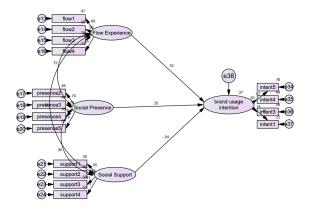
* Model Fit and Hypotheses Testing and Finding

The fit index statistic tests the consistency between the predicted and observed data matrix by the equation (Keith, T,2006). One of the differences that exist between the SEM technique and regression method is that the former one does not have any single statistical test applicable for evaluation of model predictions "strength" (Hair, J.F., et al,1988). In this regard, Kline (Kline, R.B,1988) believed that there are "dozens of fit indexes described in SEM literature, more than any single model-fitting program reports". However, according to Hair, Black (Hair, J.F., et al, 1988) and Garson (Garson, G.D, et al 2007), the chisquare fit index, also known as chisquare discrepancy test, is considered as the most fundamental and common overall fit measure. Thus, in a good model fit the value of chi-square should not be very significant, i.e., p > 0.05 (Hair, J.F., et al, 1988). The thresholds listed in the (table 4) below are simply a guideline

H1. The relationship between experiential marketing (social support, social presence, and flow

experience) and brand usage intention.

figure (3)



Path analysis between EM and BUI

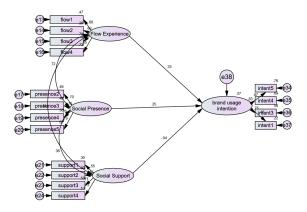


Table (4) Path analysis of EM and BUI.

Relationship			Estim ate	S. E.	C. R.	P	Res ult
brand_usage_int ention	<	Flow_exper ience	.233	.078	2.994	.003	Support
brand_usage_int ention	<	Social_pres ence	.162	.064	2.519	.012	Support
brand_usage_int ention	<	Social_Sup port	035	.069	501	.616	NS

*** Significant at .05 level, NS Not Significant

The path analysis of flow experience to brand usage intention (.233) is significantly different from at the (.003) level, path social presence to brand usage intention as large as (.162) is significantly different from at the

(.012) level, and path social support to brand usage intention (-.035) is not significantly different from at the (.616) level.

* Discussions

This study aims to investigate and examine the impact of experiential marketing dimensions on brand usage intention in the online mobile taxi booking application companies Sudan. Exploratory factor analysis for experiential marketing dimension (social presence) excluded one item of this dimension, which is (customer does not have good social relations with online mobile taxi booking service providers), exploratory factor analysis also excluded one item from brand usage intention, which is (when a new mobile taxi booking app company appears, the customer does not intend to use it).

For that, the path analysis in Structural Equation Modeling (SEM) analysis was used to test the hypothesis of the study. The hypothesis predicts that there is a positive relationship between experiential marketing and brand usage intention. The results showed that two dimensions experiential marketing namely flow experience and social presence have a positive effect on brand usage intention, while social support show no effect on brand usage intention.

The result out lined that the Sudanese transportation sector have an

average level of experiential marketing dimensions (social support1,2,3,4) higher level than social presence and flow experience (mean=3.72,3.50, 4.02,3.98; Std=1.014,1.081, 0.920,0.929) this agree with ⁶¹ and ⁶² that means experiential marketing is applied through online services such as (online brand communities, online travel websites users).

The result revealed that two dimensions of experiential marketing process which are social presence and flow experience have a positive significant relation with the brand usage intention, due to that customer interaction with mobile application taxi service increases his experience and is excited to use it. This study disagreed with⁶³ in that the social presence seems to have insignificant direct influence of word-of-mouth intention, this result

related to a major difference that on intention concentrated communities, while it is in accordance with ⁶⁴ similar in their used on the Internet. On the hand, 65 indicated flow experience had significant relation with behavior intention, experiences serve as an important attribute for experiential marketing 66, influencing customer behavior s ⁶⁷. The results also revealed that social support had insignificant relation with brand usage intention that is lack of listening and attention by friends for difficulties faced the customer to use mobile application taxi, this result confirmed that mobile application taxi could attain customer experience through the alignment of brand usage intention. Our findings differ from the results of

⁶¹ Mingli Zhang, Mu Hu, Lingyun Guo, Wenhua Liu, Understanding relationships among customer experience, engagement, and word-of-mouth intention on online brand communities: The perspective of Service Ecosystem, (2017), Management Research Review, Vol. 35 Iss 9 pp. 857-877.

⁶² Seonjeong Ally Lee, Miyoung Jeong, Myunghee, Mindy Jeo, (2016),"Effects of experiential stimuli on customers' responses", journal of hospitality and tourism technology, Vol. 7 Iss 4 pp. 390 – 404.

⁶³ Jahn, B., and Kunz, W. H. (2012), "How to transform consumers into fans of your brand", Journal of Service Management, Vol. 23 No. 3, pp. 344-361.

⁶⁴ Mingli Zhang, Mu Hu, Lingyun Guo, Wenhua Liu, Understanding relationships among customer experience, engagement, and word-of-

mouth intention on online brand communities: The perspective of Service Ecosystem, (2017), Management Research Review, Vol. 35 Iss 9 pp. 857-877.

⁶⁵ Seonjeong Ally Lee, Miyoung Jeong, Myunghee, Mindy Jeo, (2016),"Effects of experiential stimuli on customers' responses", journal of hospitality and tourism technology, Vol. 7 Iss 4 pp. 390 – 404.

⁶⁶ Luo, M., Chen,J., Ching,R. and Liu,C, (2011), "An examination of the effects of virtual experiential marketing on online customer intentions and loyalty", The Service Industries Journal,Vol.31No.13,pp.2163-2191.

⁶⁷ Chang, K. (2014), "Examining the effect of tour guide performance, tourist trust, tourist satisfaction, and flow experience on tourists' shopping behavior", Asia Pacific Journal of Tourism Research, Vol. 19 No. 2, pp. 219-247.

previous studies as 68 social support exerted direct significant and positive impacts on word-of-mouth intention, this result is similar to the result reached by⁶⁹ used (social support, social presence and flow) mediating, so customers are similar in needs, which lead to the same perceptions and experiences⁷⁰, which shows that relationship between experiential marketing (customers' experience, sensorial cognitive relational experience, lifestyle, experience and emotional experience) and purchase intention, This study agrees with its use of online services.

* Theoretical implications

The aim of this study was to test a theory of planned behavior (TPB), that it's essential to improve understanding of these constructs of TPB and their influences on intention.

The theoretical importance of this study comes through knowledge the impact that experiential marketing contributes and the brand usage intention for Sudanese service sector and identifying the study variables. Accordingly, the results showed that

* Managerial implication

The results of this study may be useful to practitioners in service companies specially when its results are taken in goodness, where it is possible to value from its results in knowing more factors that make up experiential marketing from the reality of application in these companies that affect in brand usage intention for service companies, thus studying these factors constitute opportunities to help in companies under study.

The concept of experiential marketing is a modern concept in Sudanese environment, subjecting it gives clear importance within the scientific frame work advanced marketing methods in acquiring new knowledge and gaining a competitive

there is significant effect relationship between the dimensions of experiential marketing (social presence and experience flow) and brand usage intention, while there is no significant effect relationship between experiential marketing (social support) and brand usage intention.

⁶⁸ Mingli Zhang, Mu Hu, Lingyun Guo, Wenhua Liu, Understanding relationships among customer experience, engagement, and word-of-mouth intention on online brand communities: The perspective of Service Ecosystem, (2017), Management Research Review, Vol. 35 Iss 9 pp. 857-877.

⁶⁹ Zhang, H., Lu, Y., Gupta, S., and Zhao, L. (2014), "What motivates customers to participate in social commerce? The impact of technological

environments and virtual customer experiences", Information & Management, Vol. 51 No. 8, pp. 1017-1030.

⁷⁰ Veto Datta, Vasantha, S., (2015), To study the relationship between experiential marketing, experiential value and purchase intensions with special reference to travel website, International Journal of Recent Advances in Multidisciplinary Research Vol. 02, Issue 10, pp.0832-0835.

advantage should be given companies that seek to interest in them.

* Limitation and Future study

Several limitations were inherited in the present study that restrict the generalization of the findings and opens directions of the future research.

this study is based on a single transportation sector, i.e., the mobile taxi booking application companies in Khartoum state, future research may consider multiple transportation sectors to support the generalize ability of these results.

is that brand usage intention used without uni-dimensions considered, thus future research could look at the brand usage intention as multiple dimensions?

* References

Abdolrazagh Madahi, Inda Sukati, (2012), The Effect of External Factors on Purchase Intention amongst Young Generation in Malaysia, International business research, Vol 5, No.8

Abzari, M., Ghassemi, R.A. and Vosta, L.N. (2014), "Analyzing the effect of social media on brand attitude and purchase intention: the case of Iran Khodro company", Procedia Social and Behavioral Sciences, Vol.143, pp.822-826.

Adeosun, L.P.K., & Ganiyu, R.A, (2012), Experiential marketing:

an insight into the mind of the consumer, Asian journal of business and management sciences, 2(7), 21-26.

Adewole Adewumi, Victor Odunjo and Sanjay Misra, (2015), Developing a Mobile Application for a Taxi Service Company in Nigeria, conference paper.

Widjaja1, Widji Astuti2 and Ady Abdul Manan, (2019), The Relationship between Customer Satisfaction and Loyalty: Evidence Online on Transportation Services Indonesia, International Journal Advances in Scientific Research and Engineering, Vol 5 (4), Issue 4, pp 214-222.

Ajzen, I. (2011). The theory of planned behavior: Reactions and reflections Psychology & Health, 26, pp.1113–1127. doi:10.1080/08870446.2011.61 3995.

Ajzen, I. (1991). The theory of planned behavior. organizational behavior and human decision Processes, 50, 179–211.

Al Ain News, Abu Dhabi, 2018.

Al-Faleh Taxi, 2019, www.alfalihtaxi.com.

Al-Jazeera Net, 2019, wwwaljazeera.net.cdn.ampprojc t.org.

- Badawi Abdullah Al-Haj Ibrahim, Nour Al-Daem Al-Tayeb Yousef Al-Haj and Muhammad Ahmad Abdul-Rasoul Saad, (2019), The role of the transport administration's effectiveness in addressing the transportation problem in Khartoum State, Global journal of economics and business, Vol.6, No.3, pp.407-426.
- Bilgihan, A., Nusair, K., Okumus, F. and Cobanoglu, C. (2015), "Applying flow theory to booking experiences: an integrated model in an online service context", Information & Management, Vol. 41 No. 12, pp. 174-198.
- Biocca, Frank and Chad Harms (2002), "Defining and Measuring Social Presence: Contribution to the Networked Minds Theory and Measure," in Proceedings of presence, 1-36.
- Chang, K. (2014), "Examining the effect of tour guide performance, tourist trust, tourist satisfaction, and flow experience on tourists' shopping behavior", Asia Pacific Journal of Tourism Research, Vol. 19 No. 2, pp. 219-247.
- Cheah, I., Phau, I., (2011), Attitudes towards environmentally friendly products: the influence of eco literacy, interpersonal

- influence and value orientation. Mark. Intell. Plan. 29(5), pp.452–472.
- Choi, J., Lee, H. and Kim, Y.C. (2011), "The influence of social presence on customer intention to reuse online recommender roles The ofsystems: personalization and product type", International Journal of Electronic Commerce, Vol. 16 No. 1, pp. 129–154.
- Csikszentmihalyi, M. (1975). Beyond boredom and anxiety. San Francisco, CA: Jossey Bass. Bilgihan, A., Nusair, K., Okumus, F. and Cobanoglu, C. (2015), "Applying flow theory to booking experiences: an integrated model in an online service context", Information & Management, Vol.41 No.12, pp.174-198.
- Csikszentmihalyi, M. and Csikszentmihalyi, I.S. (1988), Optimal Experience: Psychological Studies of Flow in Consciousness, Cambridge University Press.
- Fishbein, M., & Ajzen, I. (1975). Belief, attitude, intention, and behavior: An introduction to theory and research. Reading, MA: Addison-Wesley.
- Foroughi, Iranmanesh, Hyun, (2019), Understanding the determinants of mobile banking continuance

- usage intention, journal of Enterprise Information, https://www.Researchgate .net/publication /335348031.
- Goffman, E, (1963), Behavior in public places: Notes on the social organization of gathering. NY: of free press.
- Gottlieb, B.H. and Bergen, A.E. (2010), "Social support concepts and measures", Journal of Psychosomatic Research, Vol. 69 No. 5, pp. 511 -520.
- Hajli, M. N. (2014), "The role of social support on relationship quality and social commerce", Technological Forecasting and Social Change, Vol. 87 No. 1, pp. 17-27.
- Hajli, N. and Sims, J. (2015), "Social commerce: the transfer of power from sellers to buyers", Technological Forecasting and Social Change, Vol. 94, May, pp. 350-35 available at: http://dx.doi.org/10.1016/j.techf ore.2015.01.012.
- Hajli, N., Shanmugam, M., Powell, P., and Love, P. E. (2015), "A study continuance the on participation in on-line communities with social perspective", commerce Technological Forecasting and Social Change, Vol. 96, pp. 232-241.

- Hung, K-P, Chen, A.H, Peng, N, Hackley, C, Tiwsakul, R.A, Chou, C-L., (2011), Antecedents of luxury brand purchase intention, Journal of Product & Brand Management, 20, 6, 457 467.
- Jahn, B., and Kunz, W. H. (2012), "How to transform consumers into fans of your brand", Journal of Service Management, Vol. 23 No. 3, pp. 344-361.
- Jarvenpaa, S.L., Lang, K.R., Takeda, Y. and Tuunainen, V.K. (2003), "Mobile commerce at crossroad", Communications of the ACM, Vol.46 No.12, pp.41 44.
- Keller, K.L. and Lehmann, D.R. (2006), "Brands and branding: research findings and future priorities", Marketing Science, Vol. 25 No. 6, pp. 740-759.
- Kreijns, K., Kirschner, P., Jochems, W., Buuren, H., (2004), Determining sociability, social space, and social presence in (a) synchronous collaborative groups. Cyber Psychol. Behav.7(2),155-172.
- Liang, T. P., Ho, Y. T., and Turban, Y. W. L. E. (2011), "What drives social commerce: the role of social support and relationship quality", International Journal of Electronic Commerce, Vol.16No.2, pp.69-90.

- Liu, X. (2006), Experience in real estate market in strategy. Business Economics, (2).
- Luo, M., Chen, J., Ching, R. and Liu, C, (2011), "An examination of the effects of virtual experiential marketing on online customer intentions and loyalty", The Service Industries Journal, Vol. 31No. 13, pp. 2163-2191.
- Mathieson, K. (1991). Predicting user intentions: Comparing the technology acceptance model with the theory of planned behavior. Information Systems Research, 2, 173–191.
- Mid-Atl. Nyoman Sri Subawa, Ni Wayan Widhiasthini, Ni Putu Meiliana Wulan Sari Suastika, (2020),The Effect of Experiential Marketing, Social Media Marketing, and Brand Trust on Repurchase Intention in Ovo Applications, International Research Journal ofManagement, IT & Social Sciences, Vol. 7 No. 3, p 11 -21.
- Miluzzo, E., Lane, N.D., Lu, H. and Campbell, A.T. (2010), "Research in the app store era: experiences from the Cence Me app deployment on the iPhone", Ubi Comp proceedings, Copenhagen, p.4.
- Mingli Zhang, Mu Hu, Lingyun Guo, Wenhua Liu, (2017),

- "Understanding relationships among customer experience, engagement, and word-of-mouth intention on online brand communities, Management Research Review, Vol. 35 Iss 9 pp. 857-877.
- Mingli Zhang, Mu Hu, Lingyun Guo, Wenhua Liu, Understanding relationships among customer experience, engagement, and word-of-mouth intention on online brand communities: The perspective of Service Ecosystem, (2017), Management Research Review, Vol. 35 Iss 9 pp. 857-877.
- Mylonopoulos, N.A. and Doukidis, G.I. (2003), "Mobile business: technological pluralism, social assimilation, and growth", International Journal of Electronic Commerce, Vol. 8 No.1, pp.5-22.
- Nyoman Sri Subawa, Ni Wayan Widhiasthini, Ni Putu Meiliana Wulan Sari Suastika, (2020), The Effect of Experiential Social Marketing, Media Marketing, and Brand Trust on Repurchase Intention in Ovo Applications, International Research Journal of Management, IT & Social Sciences, Vol. 7 No. 3, pages: 11 -21.

- Offer, S. (2012), "Barriers to social support among low-income mothers", International Journal of Sociology and Social Policy, Vol. 32 Nos 3/4, pp. 120-133.
- Paul Harrigan, Uwana Eversa, Morgan P. Milesb, Tim Dalyc .(2017), . Customer engagement and the relationship between involvement, engagement, selfbrand connection and brand usage intent, Journal of Business Research, 0148-2963.
- participate in social commerce? The impact of technological environments and virtual customer experiences", Information & Management, Vol. 51 No. 8, pp. 1017-1030.
- Qiu, L., and Benbasat, I. (2005), "An investigation into the effects of Text-To-Speech voice and 3D avatars on the perception of presence and flow of live help in electronic commerce", ACM Transactions on Computer-Human Interaction, Vol. 12 No. 4, pp. 329-355.
- Schmitt, B.H. (1999). Experiential marketing. Journal of Marketing Management, 15(1), 53-67.
- Seonjeong Ally Lee, Miyoung Jeong,
 Myunghee, Mindy Jeo,
 (2016),"Effects of experiential
 stimuli on customers'
 responses", journal of
 hospitality and tourism

- technology, Vol. 7 Iss 4 pp. 390 404.
- Shah. S, Aziz, J, Jaffari, A.R, Waris, Sidra, Ejaz, W, Fatima, M, Sherazi, Syed, (2012), The impact of brands on consumer purchase intention, Asian Journal of Business Management, VL 4.
- Sheu, et.al, (2009). Segmenting online game customers The perspective of experiential marketing. Expert Systems with Applications 36 (2009) 8487—8495.
- Short, J., Williams, E., Christie, B., (1976), The Social Psychology of Telecommunications.
- Siiri Same, Jorma Larimo, (2012), Marketing theory: Experience marketing and experiential marketing, Business and Management, pp 480-487.
- Smilansky, S. (2009), Experiential marketing: a practi-cal guide to Interactive Brand Experiences. Kogan Page, London, UK.
- Soma Arora, Rajshekhar Chatterjee, (2017), Using experiential marketing to sell off road vehicles in India: The Polaris way, Global Business and Organizational Excellence, 36(5), pp20–25.
- Stania, A. B., Ferlina, A., & Trenggana, M. (2016). The Influence of Experiential

- Repurchase Marketing to Intention Through Customer Satisfaction Intervening as Variables (Consumers Nanny's Pavillon Home Bandung). Proceeding of Management, 3(1), 517–526.
- Tilo Halaszovich Jacques Nel. (2017).

 Customer-brand engagement and Facebook fan page 'like' intention. Journal of Product & Brand Management. 2pp.
- Tomas Black, (1991), doing quantitative research social science, ISBN 076195352 3, ISBN 076195353 1.
- Veto Datta, Vasantha, S., (2015), To study the relationship between experiential marketing, experiential value and purchase intensions with special reference to travel website, International Journal of Recent Advances in Multidisciplinary Research Vol. 02, Issue 10, pp.0832-0835.
- Wang, L.C., Baker, J., Wagner, J.A. and Wakefield, K. (2007), "Can a retail web site be social?", Journal of Marketing, Vol. 71 No. 3, pp. 1 43-57.
- Wu, P.C. and Wang, Y.C. (2011), "The influences of electronic word-of-mouth message appeal and message source credibility on brand attitude", Asia Pacific Journal of Marketing and

- Logistics, Vol.23No.4, pp.448-472.
- Yoo, B., & Donthu, N. (2001), Developing and validating a multidimensional consumerbased brand equity scale. Journal of Business Research, 52(1), 1–14.
- Zhang, H., Lu, Y., Gupta, S., and Zhao, L. (2014), "What motivates customers to participate in social commerce? The impact of technological environments and virtual customer experiences", Information & Management, Vol. 51 No. 8, pp. 1017-1030.